

---

## How to identify project vision


In Scrum Process Canvas, the [scrum tool](#), perform the steps below to identify the vision of your scrum project. You may try the steps interactively by visiting the [interactive product tour](#).

### Preparation: Provide the business case

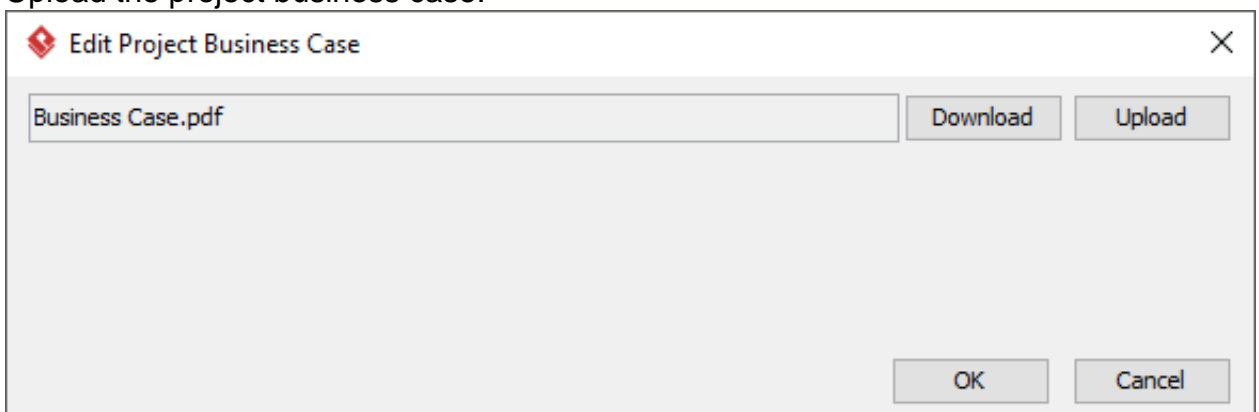
1. In the Scrum Process Canvas, click on the work item **Identify Project Vision** to open it.



2. The **Inputs** panel lists the data required to complete this work item effectively or properly. Very often they are references that help you in completing the steps. Mandatory inputs are indicated by an asterisk. Now, provide the mandatory input **Project Business Case**. Click on it.



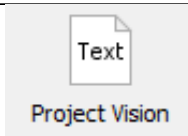
3. Upload the project business case.



4. File uploaded. Click **OK** to confirm.

### Step 1: Create a draft vision statement

1. You can start performing the step. Click on the action artifact **Project Vision**.



2. Enter the project vision in the popup window, and then click **OK** to confirm.

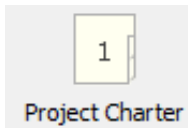
3. When you are done, you can move on to the next step. To do this, click on **Complete Step** at the bottom right corner, and then select **Complete** from the popup menu.

## Step 2: Validate and finalize the vision statement

1. You are now in step 2. Step 2 requires you to finalize the vision statement. Again, click on the action artifact **Project Vision**.
2. Review the draft product vision statement against the checklist provided as part of the Instruction. Review and revise the vision statement.
3. When finished, complete this step.

## Step 3: Develop the Project Charter

1. In the third step, you are required to develop the Agile project charter. Click on the action artifact **Project Charter**.



2. The **Project Vision** is pre-populated for you. Fill-in the **Project Mission**, which describes what will be done to realize the project vision. If it has already been mentioned in project vision, try to elaborate it in a bit more detail.
3. Fill-in the **Project Success Criteria**, which are the principles or standards used to determine or judge project success (or failure). Key stakeholders must understand and have a common agreement about the way to measure project success.

Project Charter	
<b>Project Vision</b>	For consumers who prefer online shopping, online supermarket provides them with a fast and easy online shopping experience. Unlike the other competitors, our system can run on both web browsers and Android devices.
<b>Project Mission</b>	<ul style="list-style-type: none"><li>● Provide an online shopping system to automate and facilitate the whole process of shopping.</li><li>● Support both web and Android interface</li><li>● Live chat system that allows customers to get instant answers to their questions</li></ul>
<b>Project Success Criteria</b>	Success for the HUM project will be achieved when a fully tested HUM, the Android version of HUM, and all technical documentation, are fully deployed within the time and cost constraints defined.

4. Go back to the work item page via the breadcrumb.
5. Complete this step.